









## Masks









(210×297mm)

# Rice paper


















Paper pads











# Mixed paper pads

(148×210mm)














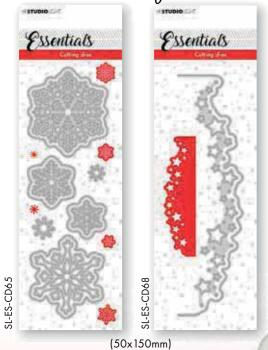














# ULTIMATE SCRAP COLLECTION




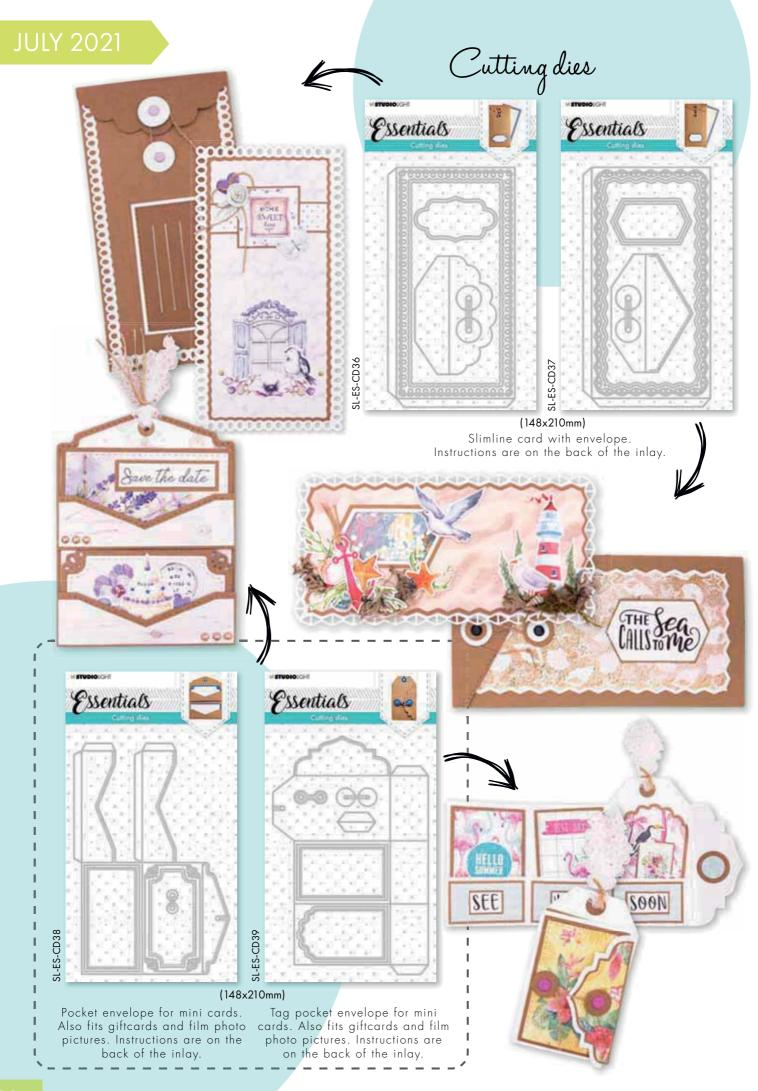












Project blocks
(210x297mm)







# OO LINE

# NEW PRODUCT!







# arin Joan Karin Joan.nl











## Building pets

Pels











For more info and tips please visit: ww.karinjoan.nl



# Stamp & die

(105x148mm)







## Pets & Sweets

Missees' Pets: They are sweet and they love anything sweet! Meet Donut Dog , Sweet Cat and Coffee Bunny. Stamp & die your favorite one and give him something yummy to hold in his hands: donuts, ice cream or maybe a muffin? Or let's do a complete Sweet Table with the additional set, including an étagère shelf with 3 plates. Anyone in for a Macaron, cakepop or milkshake?!










# Karin Joan M

# Misseet MAN

# Stamp & die

(110×185mm)









### Missees' Man

Missees got a boyfriend!! And he is cute or cool or any type you want him to be. May we introduce you to Andrew and Brian? Build Missees' Man as you would build Missees: diecut his head and upperbody. Stamp on his eyes and mouths. And add on diecut hair. And, yes! He's got beards and a mustache. Dress him up for business with glasses and a tie. Or casual with a denim shirt. Or maybe give him a bowtie for a fancy night out with his Missee. You decide how to build your own Missees' Man.





### BASICS BY

# Karin Joan


# Paper Pad 14.8 × 21 cm (A5) - 3x8 double-sided design paper -170 gam heavyweight cardistock - 4cid free ICE CREAM POP 80 Andrews Sides design paper paper (6) Andrews (6) Andrews (6) (6) Andrews (6) (6) Andrews

Paper pads

(148×210mm)

These are Basic patterned papers tha will work perfectly with Missees and Missees' Man or any other crafty card making project. Each pack contains all the colors of the rainbow. Ice Cream Pop has mainly got softer colors with a ton sur ton pattern on one side and a matching solid color on the other side. In the Summer Time Paper Pad you will find your bright colored ton sur ton patterned print on one side and the same pattern in black and white or the other side.


Paper pads





# ULTIMATE Scrap COLLECTION













# Cutting dies

CHRISTMAS ESSENTIALS SET 2

Verstleist

# 1 A5 card shape, 1 card shape that makes a folded card (10x10cm), 1 border cutting die, 1 set of snowflakes, 1 set to build your own Christmas tree, 1 set with branches. It also contains 1 stamp with vinter landscapes and trees, 1 stamp set wit Christmas ornaments, 3 A7 landscapes, 1 stamp set with Dutch texts and 1 stamp set with English texts. Also included are 2 masks: 1 with borders and







(140x200mm)

(165×100mm)






# Clear stamps

#### Masks













Cutting dies

Essentials

Essentials

Clear stamps

(50x150mm)























The Beauty of Fall collection has 4 A6 clear stamps with fall designs you can color and text stamps to finish off your projects.

The collection also contains 4 cutting diesets and 2 masks with all kinds of elements to make all the fall sceneries you want.

Use the masks to set the base of the scenery with grass of leaves and add the cutting dies, stamps and other elements to add in

Helio Autumn
welcome back with all your beauty

#### Die-cut block























(305x305mm)


# Paper pads





(150x150mm)





## Masks











(140x200mm)

An A5 alphabet with a matted layer. You can fold the letters over for an extra 3D effect.



(90x120mm)

SL-ES-CD73

Small shape.
This small shape can be used in many different ways. One of them is making a small shaker card you can put on a bigger card.





(147x203mm)


An A5 alphabet with a matted layer. These bulky fun letters can be used in any project.



(95x95mm)

Small shape. A puzzle heart with seperate pieces and a background.

Art is love



A puzzle shape with seperate pieces and a background.




(80x120mm)

Small shape. This small shape can be used in many different ways. One of them is making a small shaker card you can put on a bigger card. The decorated layer can be turned around and used as an extra layer for more details.

#### Tools











#### **NEW!**

Meet our new tools! 4 acrylic blocks in different sizes, with scalloped edges They are perfect and easy to use with clear and cling stamps.

We also have new Tacky glue, Structure paste, Effect snow, Decoupage lacquer in matt & gloss. Can be used for many different purposes!











# Masks

Sending Joy is
a classic Christmas collection
with a contemporary twist:
traditional colors like red en
green are combined with fresh
blues and warm browns.

# Clear stamps





(140x140mm)





(148x210mm)

### Die-cut block



(150×150mm)



#### **SEPT 2021**

# Cutting dies





















#### **SEPT 2021**

# Clear stamps (105x148mm)







1 stamp set with English texts, 1 with Dutch texts, 1 stamp set with branches, 1 stamp set with snowflakes. It also contains 4 cutting die sets with texts and elements (2x Dutch and 2x English), and 1 Christmas ornament builder cutting a lot of great essential elements to









(105×148mm)

(105x148mm)







SL-ES-CD117





(105×148mm)



(50x150mm)

















(100x160mm)





the next level, by using cutting dies. These metal templates cut out

# Collage paper







(210x297mm)











# Boom Shakalakah Ilagic Ilagic

# Paper pad



(200x200mm)

#### ART BY MARIENE

is well known for her playful stencil and mask designs. These can be combined endlessly with different techniques and mediums. Try it with acrylic paint, alcohol ink, pan pastel, spray paint watercolor or on your gel plate.
For inspiration join her ART BY MARLENE CREATIVES group on facebook. Here you can not only follow her creative inspirator's projects, but you can also share the art you created using her playful designs.



#### Die-cut block



(200x200mm)

























# Acrylic paints





































































#### **SEPT 2021**







#### Sticker block





# Clear stamps







(148x210mm)

ABM-ES-GLUE01

STICKY

MULTI

28ML

(28ml)

ABM-ES-STAMP75

#### SEPT 2021

# Clingstamps





(105×148mm)

(105×148mm)





Masks






MARE THE BEST!



(200x200mm)



\* STUDIO

Winkle twinkl

BL-ES-STAMP112


Essentials

May the miracle of

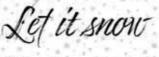
Christmas

3L-ES-STAMP113









It's a winter wonderland





Sleigh bells ring, are you listening

BL-ES-STAMP114

Essentials








stamps are illustrated by Laurens van Gurp,
Dutch illustrating artist who makes beautiful detailed

Illustrated by

LAUREUS

VAN GURP








# Embossing folders









These 2 embossing folders are 15x15cm and have a flower and a oval wreath on them. They are a beautiful base for a card

or a planner page. Tip: use your paste and inks with a brush to softly highlight the outer


parts of the embossed paper.

embossing folders are 10x15cm and feature a basic pattern for a card.

# NEW PUZZ

THIS NEW JENINE'S MINDFUL ART PUZZLE IS MADE UP OUT OF 1000 PIECES. IT'S PERFECT AS A GIFT - OR JUST ENJOY COMPLETING IT YOURSELF!





(puzzle size: 680x489mm)





Studio Light B.V. Achterdorpstraat 12 3772 BV Barneveld I - 0031 342-422911 info@studiolight.nl

